Online ISSN: 1735-3866

Print ISSN: 1735-3033

Biochemical responses of some aquatic plants as indicators for the treatment of inorganic nitrogen compounds in wastewater (Case study: Domestic water treatment plant in Babil Governorate, Iraq)

Nawras Abdul Kareem*, Nuha Falih Kadhim

College of Science, Babylon University, Iraq

* Corresponding author's E-mail: nawres.hussein@student.uobabylon.edu.iq

ABSTRACT

The current study was conducted to investigate the biochemical response of two plant species including Lemna minor and Ceratophyllum demersum as indicators for the treatment and reducing the concentrations of dissolved inorganic nitrogen compounds in wastewater collected from a domestic water treatment plant in Al-Maamera area in Babil Governorate, Iraq. The experiment included the cultivation of aquatic plants in 20-liter plastic basins, which contain domestic water collected from the sedimentation basins at the station after completing the physical and chemical treatment. Some physical and chemical tests were conducted and the concentrations of some compounds of dissolved inorganic nitrogen were measured by taking the water samples every three days for a period of twenty four days. The current study showed that the pH values were raised to the basal direction when wastewater treated with C. demersum, while the values fluctuated when using L. minor with treatment between low and slight increase at other times .On the other side, the efficiency of the aquatic plants used in current study in decreasing the values of both electrical conductivity and total dissolved solids was weak and was limited to the first days of treatment. The results recorded an increased oxygen concentration when wastewater treated with C. demersum compared to the control which recorded higher concentrations than L. minor. The study showed also that the L. minor and C. demersum have very high efficiency in reducing the inorganic nitrogen compounds. So that, in the case of L. minor, the highest removal rate of nitrite, nitrate and ammonia were 99.36%, 88.04% and 81.25 %, respectively, while in the case of C. demersum, the related rates were 99.36%, 78.8% and 86.6 % respectively. As for the physiological condition of the plants, the results in the current study showed that the total chlorophyll values in L. minor and C. demersum increased after completing the phytoremediation. The MDA content decreased, while CAT enzyme was not affected by both plants. The SOD enzyme was not also affected by L. minor, while a rise in this enzyme was recorded by C. demersum.

Key words: *L. minor*, *C. demersum*, Phytoremediation, Defence mechanism. Article type: Research Article.

INTRODUCTION

The contamination of Water occurs mainly due to the municipal and industrial wastewaters, agricultural fertilizers and other organic and inorganic chemical compounds (Verla *et al.* 2018). The inorganic and organic contaminations are not easy to destroy environment biologically, however, they can turn from a toxic to low toxic forms (Zhang *et al.* 2017; Jiang *et al.* 2018). Growth of human populations and the increase in their activities led to alter the hydrologic cycles, landscape and the flow of nutrients that important for plant growth at an accelerating rate over the past centuries (Vitousek *et al.* 1997; Galloway & Cowling 2002). The nitrogen affecting aquatic environment include inorganic forms such as ammonium, nitrite and nitrate, many compounds of dissolved organic nitrogen such as composite dissolved organic nitrogen, urea and amino acids as well as particulate forms

Caspian Journal of Environmental Sciences, Vol. 19 No. 5 pp. 1017-1026 DOI: 10.22124/CJES.2021.5352 Received: May 18, 2021 Accepted: July 28, 2021 © The Author(s)

of nitrogen (Peierls & Paerl 1997). Wastewater from agricultural, domestic or municipal sources often contains high quantities of phosphates, ammonium and nitrate even after anaerobic decomposition of organic matter in water treatment plants (Landesman et al. 2011). The eutrophication of surface waters may occur by these macronutrients when present in large quantities. Thus, efficient remediation methods for controlling eutrophication and restoring the aquatic ecosystem are being pursued (Xiaoyun & Xingyuan 2015). The purification system of artificial wetland water built by aquatic plants have good purification effects, operation and convenient management, low cost, as well as ecological benefits and good landscape. Therefore, in world investgators are given more attention to the polluted water recycling by some aquatic plants (Zhang et al. 2014), where the aquatic plants have ability to absorb inorganic nitrogen forms such as nitrate and ammonium directly (Nordin et al. 2001). Assimilation of ammonia is closely linked to carbon metabolism, where the supply of organic acids which is maintained by the tricarboxylic acid cycle, is indispensable in synthesis of amino acid (Vega-Mas, 2017). Thus, availability of carbon skeleton is very essential for assimilation of ammonium in plant. Moreover, accelerated decomposition of starch is found in plant under some abiotic stress and this provides energy and more carbon skeletons for abiotic stress protection (Cao et al. 2009). However, acceleration of metabolism produces various reactive oxygen species and disrupts internal ROS homeostasis, then causes intracellular damage and produces secondary oxidative stress in plants (Xie 2015). Typically, cells in plant up-regulate the antioxidant enzymes activity such as superoxide dismutase (SOD) and catalase (CAT) to remove excessive ROS (Fujita 2006). This study aimed to investigate the biochemical responses of some aquatic plants and the possibility of their use in the reduction of inorganic nitrogen compounds in municipal wastewater.

MATERIALS AND METHODS

Experimenting the wastewater treatment with aquatic plants

Aquatic plants were collected from different sites in Hilla City and were washed well with tap water and then with warm water to remove suspended materials and placed in plastic bags ($70 \times 30 \times 35$), and left plants with tap water for a period of two weeks for the purpose of acclimatization and discarding the contaminants attached to them. Afterward, the aquatic plants were placed at a rate of 10 g L⁻¹ (Taha *et al.* 2011) with the addition of 20 L of wastewater collected by polyethylene containers, followed by leaving bags contained untreated wastewater as control. An amount of water was withdrawn every three days for a period of twenty four days for the purpose of conducting some physical and chemical tests with estimating the concentration of inorganic nitrogen compounds.

Physical and Chemical analysis

Some parameters such as pH, EC (μ s cm⁻¹) and TDS (mg L⁻¹) of wastewater were measured using pH-meter (multi-parameters), Oakton - USA after calibrating the device with related solutions. Dissolved oxygen was determined according to Azide- modification of Winkler method (APHA 2003). Nitrite was measured according to the method described by Parsons *et al.* (1984). Nitrate was measured according to the (Phenoldisulphonic Acid) method (APHA 2012). Ammonia was estimated as reported in the Phenate method described by APHA (2003).

Estimation of the physiological and biochemical markers

Chlorophyll content was estimated according to method described in Mackinney (1941). The superoxide dismutase (SOD) activity was measured according to Marklund & Marklund (1974). The catalase (CAT) activity was estimated by Misra & Gupta (2006). Malondialdehyde content was measured by following the method of Zacheo *et al.* (2000).

RESULTS AND DISCUSSION

The table below (Table 1) shows some physical and chemical parameters of municipal wastewater before phytoremediation. The pH values in water is one of the most important factors affecting the physiology and metabolism of aquatic plants, because of its effects on the availability of nutrients and other elements (Lawson 2011). In the present study, the pH values of the control and treated water elevated toward the base direction especially in *C. demersum* which recorded values higher than the control and *L. minor* (Fig. 1). The upraising pH in wastewater after phytoremediation may be due to decreased carbon dioxide by the photosynthesis (Crites & Tchobanoglous 1998), and also to increased presence of algae and aquatic plants. In these plants, due to the photosynthesis process, withdrawing carbon dioxide present in the water will increase (Thompson *et al.* 2003).

Caspian Journal of Environmental Sciences, Vol. 19 No. 5 pp. 1017-1026 DOI: 10.22124/CJES.2021.5352 Received: May 18, 2021 Accepted: July 28, 2021 © The Author(s)

The removal of CO_2 tends to cause a shift in the form of alkalinity present from bicarbonate to carbonate and from carbonate to hydroxide (Kanabkaew & Puetpaiboon 2004).

Measured parameters	values
	Mean ± SD
pH	8.30 ± 0.10
TDS (mg L ⁻¹)	779.67 ± 26.65
EC (µs cm ⁻¹)	1176.67 ± 28.93
O ₂ (mg L ⁻¹)	1.8 ± 0.28
Ammonium (mg L-1)	11.2 ± 0.10
Nitrite (mg L ⁻¹)	0.157 ± 0.01
Nitrate (mg L ⁻¹)	35.385 ± 1.74

Table 1. The concentrations of some Physical and Chemical analysis in wastewater before bioremediation

Oxygen is one of the most important limiting factors in aquatic ecosystems (Morgan et al. 1993). The solubility of oxygen depend upon many factors such as temperature, salinity, organic compounds, the partial pressure of oxygen as well as density of phytoplankton and aquatic plants (Ahangar et al. 2012; Wetzel & likens 2000). The results of the present study revealed increase in oxygen values when sewage wastewater treated with C. demersum compared to control, while L. minor recorded lower concentrations (Figs. 2A, B). The efficiency of C. demersum in water aeration throughout the study period may be due to the efficiency of aquatic plants in elevated dissolved oxygen concentrations as a result of increased effectiveness of photosynthesis (Liu et al. 2000). At the same time, aquatic plants differ in their role in aeration of water bodies, since some of them such as submerged plants, play a distinctive role in upraising the oxygen content in water, as evidenced by experiments with artificial swamps created in wetlands (Chimney et al. 2006). Decreased oxygen values observed when wastewater treating with L. minor, may be due to high cover of L. minor producing a severe under-water light attenuation and preventing circulation of water (Large et al. 1996) which lead to a strong depletion of oxygen in the water column (Caraco et al. 2006). Electrical conductivity values refer to the numerical expression of the positive and negative ions (APHA 2003). It expresses the water ability to carry electric currents and is considered as an good indicator of salts dissolved in water. It is closely connected with total dissolved solids, and its elevation occurs in areas under the influences of industrial and agricultural activities (APHA 1976). The electrical conductivity values and the percentages of their reduction are shown in Figs. 3A-B, where the plants recorded weak reductive ratios limiting to the first days of treatment. The highest reduction ratio for L. minor and C. demersum plant were 8.8 % and 13.5 % respectively, compared to the control treatment, which recorded a lower reduction rate. This is in agreement with Wendeou et al. (2013) who reported that the electrical conductivity (EC) in wastewater was constant at the beginning of treatment with Lemna sp., while thereafter, it began to increase significantly. The results of the present study also agreed with that of Al-Singri (2011), who reported that the electrical conductivity values elevated once using the reed plant in the polluted waste water treatment, due to the role of the aquatic plants in the analysis of compounds containing mineral elements by the process of phyto-degradation. The decomposition processes lead to the releasing certain metals in dissolved ionic form with the ability to transmit electricity, and this in turn increased the values of electrical conductivity depending on the many factors such as quality and concentration of the dissolved ions (Al-Wahaibi 2007). TDS are made up of positive and negative ions such as calcium and magnesium salts, sodium salts, bicarbonate, chlorides, sulphate and dissolved organic matter (Weber & Duffy 2007). Plants in this study show weak efficiency in reducing TDS values which restricted to first days of treatment, since the treatment was limited to L. minor and C. demersum on the third day, and the highest reduction rates were 1.19% (concerning to the first plant) and 6.2% (to the second one), while the control did not exhibit any reduction rate (Figs. 4A-B). The weakly-efficiency of plants in reducing TDS may be due to the fact that some ions did not play a distinct role in the plant metabolism or decomposition processes in sewage, such that, the water TDS were higher than the ability of the plants to reduce it, therefore, it is absorbed in small quantities (Patel & Kanungo 2010). Ammonia when attached by plants, is incorporated to proteins and other organic combinations by many biochemical reactions. The ammonium assimilated into the organic molecules in plants by many enzymatic processes (Masclaux- Daubresse et al. 2010). The plants under study demonstrated high efficiency in reducing ammonia values throughout the treatment period, as the highest reduction rate reached Caspian Journal of Environmental Sciences, Vol. 19 No. 5 pp. 1017-1026 Received: May 18, 2021 Accepted: July 28, 2021 DOI: 10.22124/CJES.2021.5352

c) 🛈 😒

© The Author(s)

81.25 % on 9th day by L. minor and 86.6 % on 18th day by C. demersum. In the case of the control, lower reduction rate than those recorded by aquatic plants was found. So that, the highest reduction rate (50.89%) was observed on 9th day and no removal recorded in the last days of treatment (Figs. 5A-B). The rapid reduction of ammonia nitrogen may be due to the active nitrification as evidenced by an elevated NO₃ concentration in water (Selvarani et al. 2015). In addition, freely-floating plants exhibit the ability to remove nitrogen from the wastewater through denitrification processes and subsequently combining them in their biomass (Suhad et al. 2018). Most structures of C. demersum as a submerged plant found under the water surface and its photosynthetic tissues are submerged entirely in water, hence the waste water turbidity must be low, because high turbidity blocks the transmission of light to plants (USEPA 1999). So, this type of plant depletes the dissolved organic carbon and increase the dissolved oxygen leading to increment of pH value, volatilization of ammonia and chemical precipitation. High concentrations of oxygen also creates favourable condition for mineralization (Bekele 2018). Nitrite is an intermediate product when the biological conversion of ammonium to nitrate occurs by process named nitrification through two-step. The first step includes the conversion of ammonium and ammonia to nitrite which is performed by ammonia-oxidizing bacteria and then, the second step occurs by nitrite-oxidizing bacteria in completing the conversion of nitrite to nitrate (Dongke 2012). In the present study, aquatic plants showed high efficiency in reducing the nitrite concentrations throughout the treatment period, where L. minor and C. demersum recorded the highest reduction rate of 99.36% at days 6, 9 and 18 for the first plant and days 21 and 24 for the second one. As for the control treatment, lower reduction rates were recorded, and the highest reduction rate was 43.31 % on day 24 of treatment (Figs. 6A-B). The high efficiency of L. minor for removal of the nitrogen forms may be due to the their consumption by the new developing plant tissues and not by nutrient content increased in the old tissues (korner & Vermaat 1998). Foroughi et al. (2013) noted that the removal of nitrogenous forms by the plant depends on the many factors such as the growth rate and the nitrogen content of the tissue. Duckweed plant is able to take up nitrogen in the form of ammonium, nitrite, nitrate, urea or amino acids, where nitrate and ammonium consider as the most important substances for it (Landolt et al. 1987). Given the C. demersum efficiency in reducing nitrite values compared to control, this may be attributed to the fact that the submerged vascular plants are known to absorb nutrients such as nitrogen in excess of their normal metabolic requirements. Nitrate consider as the stable form of nitrogen, and always recorded high values in contrast to the other two forms of inorganic nitrogen and this high values may be due to higher rate of oxidation. However, at the same time nitrogen was found to be absorbed as nitrate, hence exhibited lower values after the phytoremediation (Patel & Kanungo 2010). Aquatic plants recorded high efficiency in nitrate reduction (Figs. 7A-B), where L. minor and C. demersum recorded high reduction rates (88.04 and 78.8) respectively at the first days of treatment.

This high treatment efficiency of floating and submerged plants is due to several reasons *L. minor* is one of the plants known to do nitrogen assimilation by roots and fronds and it seems to be the primary mechanism for nitrogen fixation in it, where nitrogen is fixed as protein in duckweed biomass (Cedergreen & Madsen 2002). In the case of *C. demersum*, this high efficiency related to the submerged plants ability to release oxygen, and this allows nitrification processes around the plant roots, which helps absorbing nitrate or nitrate together with ammonium and consequently exhibits a good effect on the internal pH regulation in the plant cell (Christensen *et al.* 1994). Kuschk *et al* (2003) explained that the oxygen availability and temperature are considered as the main factors influencing microbiological nitrification. High oxidation level in the root zone stimulates the nitrifying bacteria growth (Williams *et al.* 1994). The nitrate produced as a result of their activity diffusing into the anaerobic regions, is transformed into the nitrogen gas and then removed from the system (Reddy *et al* 1989).

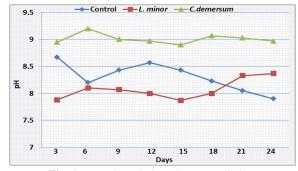


Fig. 1. PH values during phytoremediation.

Caspian Journal of Environmental Sciences, Vol. 19 No. 5 pp. 1017-1026 DOI: 10.22124/CJES.2021.5352 Received: May 18, 2021 Accepted: July 28, 2021 © The Author(s)


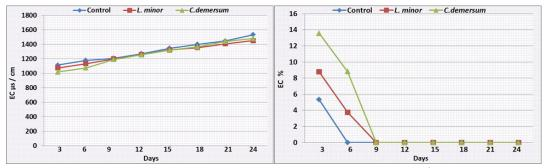
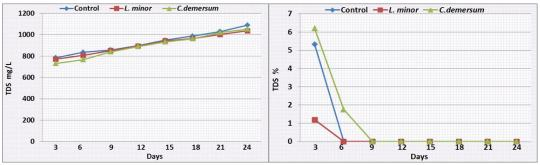


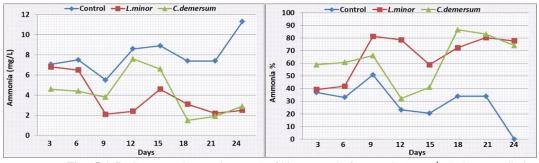
Fig. 2. Oxygen concentrations during phytoremediation.



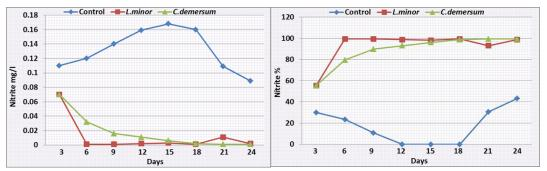
Figs. 3. A-B. Concentrations and rate (%) of bio-removal of EC (µs cm⁻¹) during remediation.



Figs. 4 A-B. Concentrations and rate (%) of bio-removal of TDS (mg L⁻¹) during remediation.



Figs. 5 A-B. Concentrations and rate (%) of bio-removal of ammonia (mg L⁻¹) during remediation.

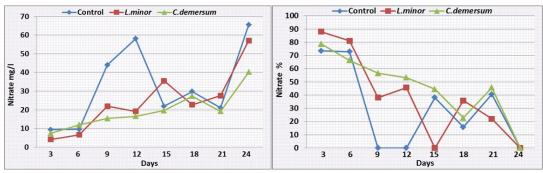


 Figs. 6 A-B. Concentrations and rate (%) of bio-removal of nitrite (mg L⁻¹) during remediation.

 Caspian Journal of Environmental Sciences, Vol. 19 No. 5 pp. 1017-1026

 DOI: 10.22124/CJES.2021.5352
 Received: May 18, 2021 Accepted: July 28, 2021

 © O S
 Deltition University of Children University



Figs. 7 A-B. Concentrations and rate (%) of bio removal of nitrate (mg L⁻¹) during remediation.

Physiological and biochemical indicators of aquatic plants

Table 2 depicts the values of some biochemical indicators recorded for the aquatic plants used in the present study. Chlorophyll is one of the pigments responsible for photosynthesis and is found in plastids (Lefsrud & Kopsell 2005). This pigment needs many necessary elements such as calcium and magnesium in addition to iron (Sarvari et al., 2008). The total chlorophyll, chlorophyll a and chlorophyll b values in L. minor were within the limits of 0.177, 0.129 and 0.048 mg g⁻¹ respectively, compared to the plant that represents the control plant whose values were 0.127, 0.86 and 0.04 mg g⁻¹ respectively. So, we concluded that the chlorophyll values of L. minor increased after wastewater treatment compared to control plant. The same results were observed in C. demersum where elevated total chlorophyll content, chlorophyll a and chlorophyll b values were observed compared to control plant. C. demersum which represents the control, recorded a values within the limits of 0.22, 0.144 and 0.078 mg g^{-1} respectively, while the values at the end of domestic water treatment were 0.315, 0.223 and 0.092 mg g^{-1} respectively. The elevated chlorophyll content in plant may be due to the stimulated synthesis of chlorophyll in plant after treatment. Zengin & Munzuroglu (2005) indicated that the treated wastewater stimulated the synthesis of chlorophyll in plant. The impact of inorganic compounds on the chlorophyll contents was due to the fact that nitrogen is one of a constituent of chlorophyll molecule and considered as the main component of all amino acids in proteins which are important constituents of chloroplast. According to the statistical results, no significant difference ($p \le 0.05$) was found in the SOD values of L. minor. The plant which represents the control, recorded 60.78 U mL⁻¹, while SOD values elevated slightly (62.04 U mL⁻¹) after completing the treatment. In other words, the statistical results indicated that there was a significant difference ($p \le 0.05$) in the SOD values of C. demersum, where the control plant recorded 54.89 U mL⁻¹ compared to the plant after treatment (64.57 U mL⁻¹). The SOD enzyme values did not exhibit significant changes in L. minor which may be due to the fact that exposure of plants to high concentrations of some pollutants leads to synthesis of ROS in tissues and upraised rate of DNA damage, hence reducing the effectiveness of many enzyme such as SOD (Ai-jun et al. 2007). Based on the statistical results, the enzyme content was significantly increased in C. demersum after treatment, consistenting with that of Hanfeng et al. (2010) who explained that the changes in antioxidant enzyme activities of C. demersum were significantly influenced by its nutritional level under hypertrophic, eutrophic and mesotrophic conditions. On this basis the antioxidant enzyme activities such as SOD will be upraised, indicating the C. demersum exposure to stress under these nutritional conditions. This leads to the active oxygen elimination in the plant, which then contributes to the enhancement of the protective normal structure and function in the plant, as well as resistance to stress. The catalase values that recorded in L. minor is slightly lower after treatment where the control plant recorded value of 77.70 U mL⁻¹ compared to the plant at the end of treatment, which recorded 71.95 U mL⁻¹, as for *C. demersum*. The values were close for both the control plant and the plant after treatment where recorded value in control was 52.18 U mL⁻¹ compared to the plant at the end of treatment (53.86 U mL⁻¹). The statistical results indicated that no significant difference ($p \le 0.05$) appeared in the enzyme values in the studied plants. The decrease enzyme content in the studied plants may be due to high pH and high ammonium environments. The reactive oxygen increase will probably far exceed the capacity of normal enzyme in anti-oxidase system causing imbalance in internal oxidation metabolism and also a significant decline in some enzymes such as CAT content (Gao et al. 2012). Dian et al. (2018) reported that the CAT activity in the submerged plant did not exhibit significant changes at high concentrations of some pollutant and indicating that this plant may have reached the limit of its ability to synthesize CAT enzymes.

Caspian Journal of Environmental Sciences, Vol. 19 No. 5 pp. 1017-1026 DOI: 10.22124/CJES.2021.5352 Received: May 18, 2021 Accepted: July 28, 2021 © The Author(s)

The values of MDA in studied plants decreased in *L. minor* after treatment ,as its content in plants that representing the control reached 1.11 nmol mg⁻¹, but it decreased to 0.74 nmol mg⁻¹ after wastewater treatment. The same applies to *C. demersum*, where the control plant recorded 3.56 nmol mg⁻¹, decreasing by 2.79 nmol mg⁻¹ at the end of the treatment. The statistical results indicated that there was a significant difference ($p \le 0.05$) in MDA values in both plants. The content of MDA was decreased in both plants after treatment, as its content in plants that representing the control was greater than treated plant, which can probably be explained by the fact that the increased anti-oxidative response alleviated or prevented lipid peroxidation (Wang *et al.* 2008; Zhang *et al.* 2013). The higher activities of antioxidants may result in lower concentrations of O₂– and H₂O₂, thereby limited cellular damages which possibly caused by ROS. It may be conversely interpreted as the increased the treatment period time, the MDA content will decrease. As Tlidjen *et al.* (2012) reported that the continuation of treatment for 21 days led to a decreased MDA content. The reason is that necrosis and plant cell death will increase over time, which will stop the production of MDA.

Parameters Plant	Control	Treated	n voluo
Flain	Mean ± SD		p-value
L. minor	0.127 ± 0.05	0.177 ± 0.04	0.038*
C. demersum	0.222 ± 0.04	0.315 ± 0.09	0.042*
L. minor	60.78 ± 4.20	62.04 ± 3.01	0.657
C. demersum	54.89 ± 4.11	64.57 ± 5.33	0.04*
L. minor	77.70 ± 7.50	71.95 ± 6.33	0.426
C. demersum	52.18 ± 4.51	53.86 ± 3.22	0.636
L. minor	1.11 ± 0.16	0.74 ± 0.03	0.017*
C. demersum	3.56 ± 0.03	2.79 ± 0.37	0.025*
	C. demersum L. minor C. demersum L. minor C. demersum L. minor	Plant Mean L. minor 0.127 ± 0.05 C. demersum 0.222 ± 0.04 L. minor 60.78 ± 4.20 C. demersum 54.89 ± 4.11 L. minor 77.70 ± 7.50 C. demersum 52.18 ± 4.51 L. minor 1.11 ± 0.16	Plant Mean \pm SD L. minor 0.127 ± 0.05 0.177 ± 0.04 C. demersum 0.222 ± 0.04 0.315 ± 0.09 L. minor 60.78 ± 4.20 62.04 ± 3.01 C. demersum 54.89 ± 4.11 64.57 ± 5.33 L. minor 77.70 ± 7.50 71.95 ± 6.33 C. demersum 52.18 ± 4.51 53.86 ± 3.22 L. minor 1.11 ± 0.16 0.74 ± 0.03

Table 2. Physiological and biochemical marker in aquatic plants (mean ± standard deviation).

CONCLUSION

From the work presented in this study it can be concluded that both submerged *Ceratophyllum demersum* and the floating *Lemna minor* were effective in removing inorganic nitrogen compounds from wastewater except for TDS and EC that recorded high values at the end days of wastewater treatment. In addition, the oxygen values elevated in the treatment ponds with *C. demersum*. Plants did not show an obvious increase in CAT activity and chlorophyll b for each plant and SOD activity for *L. minor* after treatment. However, significant increase was found in total chlorophyll, chlorophyll a for each plants and SOD activity for *C. demersum*. A significant decrease was obvious in MDA content in each plant after completing the phytoremediation period.

REFERENCES

- Ahangar, IA, Saksena, DN & Mir, MF 2012, Seasonal variation in zooplankton community structure of Anchar lake, Kashmir. *Universal Journal of Environmental Research & Technology*, 2(4).
 - Ai-jun, L, Xu-hong, Z, Mei-mei, C & Qing, C 2007, Oxidative stress and DNA damages induced by cadmium accumulation. Journal of Environmental Sciences, 19, 596–602.
- Al-Singri, MNF 2011, Testing the efficiency of Reed plant in the primary treatment of polluted water. *Tikrit Journal of Pure Science*, 16: 123-127.
- Al-Wahaibi, MBH 2007, The phenomenon of accumulation of heavy elements in plants. *Saudi Journal of Biological Sciences*, Volume 14(2).
- American Public Health Association 1976, Standard method for the examination of water and waste water, 13th Ed. New York.
- APHA 2003, Standard Methods for examination of water and waste water. American Public Health Association, 20th Edition, Washington DC, USA.
- APHA 2012, Standard methods for examination of water and wastewater. American Public Health Association, 22nd Ed, Washington DC, USA.
- Bekele, M 2018, Phytoremediation of tannery waste water using horizontal sub surface flow constructed wetland. MSc. Dissertation, College of Biological and Chemical Engineering, Addis Ababa Science and Technology University.
- Cao, T, Xie, P, Ni, LY, Zhang, M & Xu, J 2009, Carbon and nitrogen metabolism of an eutrophication tolerative macrophyte, *Potamogeton crispus*, under NH₄⁺ stress and low light availability. *Environmental and Experimental Botany*, 66: 74-78

Caspian Journal of Environmental Sciences, Vol. 19 No. 5 pp. 1017-1026 DOI: 10.22124/CJES.2021.5352 Received: May 18, 2021 Accepted: July 28, 2021 © The Author(s) 1023

- Caraco, N, Cole, JC, Findlay, S & Wigand, C 2006, Vascular plants as engineers of oxygen in aquatic systems. *Bioscience*, 56: 219-225.
- Cedergreen, N, and Madsen, TV 2002, Nitrogen uptake by the floating macrophyte *Lemna minor*. *New Phytologist*, 155: 285292.
- Chimney, MJ, Wenkert, L & Pietro, KC 2006, Patterns of vertical stratification in a subtropical constructed wetland in south Florida (USA). Ecological Engineering, 27: 322-330.
- Christensen, PB, Revsbech, NP & Sand-Jensen, K 1994, Microsensor analysis of oxygen in the rhizosphere of the aquatic macrophyte *Littorella uniflora* (L.). *Ascherson Plant Physiology*, 105: 847-852.
- Crites, R & Tchobanoglous, G 1998, Small and decentralized wastewater management systems, McGraw-Hill, Singapore.
- Dian, L, Linglei Z, Min C, Xiaojia H, Jia, L, & Ruidong, AN 2018, Defence mechanisms of two pioneer submerged plants during their optimal performance period in the bioaccumulation of lead, A comparative study. *International Journal of Environmental Research and Public Health*, 15
- Dongke, Y 2012, Evaluation of effluent organic nitrogen and its impacts on receiving water bodies. MSc. Dissertation, University of Massachusetts.
- Foroughi, M, Najafi, P, Toghiani, A & Honarjoo, N 2013, Nitrogen removals by *Ceratophyllum Demersum* from wastewater. *Journal of Residuals Science and Technology*, 10: 63-68.
- Fujita, M 2006, Crosstalk between abiotic and biotic stress responses: a current view from the points of convergence in the stress signalling networks. *Current opinion in plant biology*, 9: 436-442
- Galloway, JN & Cowling, EB 2002, Nitrogen and the world. Ambio, 31: 64-71.
- Gao, J, Ma, N, Zhou, J, Wang, W, Xiong, Z, Obono Mba, F & Chen, N 2012, Peroxidation damage and antioxidative capability of *Ceratophyllum demersum* under NH₄-N stress. *Journal of Freshwater Ecology*, 27: 539-549
- Hanfeng, X, Qiling, T & Chengxiao, H 2010, Structural and metabolic responses of *Ceratophyllum demersum* to eutrophic conditions. *African Journal of Biotechnology*, 9: 5722-5729.
- Jiang, C, Chen, H, Zhang, Y, Feng, H, Shehzad, MA, Wang, Y & Xu, T 2018, Complexation electro-dialysis as a general method to simultaneously treat wastewaters with metal and organic matter. *Chemical Engineering Journal*, 348: 952-959.
- Kanabkaew, T & Puetpaiboon, U 2004, Aquatic plants for domestic wastewater treatment: Lotus (*Nelumbo nucifera*) and Hydrilla (*Hydrilla verticillata*) systems. *Songklanakarin Journal of Science and Technology*, 26: 750-756.
- Korner, S & Vermaat, J E 1998, The relative importance of (*Lemna gibba*) bacteria and algae for the nitrogen and phosphorus removal in duckweed-covered domestic waste water. *Water Research*, 32: 3651-3661.
- Kuschk, P, Wiessner, A, Kappelmeyer, U, Weissbrodt, E, Kästner, M & Stottmeister, U 2003, Annual cycle of nitrogen removal by a pilot-scale subsurface horizontal flow in a constructed wetland under moderate climate. *Water Research*, 37: 4236-4242.
- Landesman, L, Fedler, C & Duan, R 2011, Plant nutrient phytoremediation using duckweeds." Chap. 17 in Eutrophication: causes, consequences and control, edited by AA, Ansari, SS, Gill, GR, Lanza & W, Rast, 341354. Berlin, Springer, Rouse, JD.
- Landolt, E, Lueoend, A & Kandeler, R 1987, Biosystematic investigations in the family of duckweeds (Lemnaceae) = Biosystematische Untersuchungen in der Familie der Wasserlinsen (Lemnaceae). Veroeffentlichungen des Geobotanischen Institutes der Eidgenoessische Technische Hochschule, Stiftung Ruebel; Heft 70, 71, 80, 95. ETH, Zuerich.
- Large, ARG, Pabon, G & Amoros, C 1996, Primary production and primary producers. In Petts, G E & C, Amoros (Eds.), Fluvial Hydrosystems. Chapman & Hall, London, 117-136.
- Lawson, EO 2011, Physico-chemical parameters and heavy metal contents of water from the Mangrove Swamps of Lagos London, Lagos, Nigeria. *Advances in Biological Research*, 5: 08-21.
- Lefsrud, MG & Kopsell, DA 2005, Air temperature affects biomass and carotenoid pigment accumulation in kale and spinach growm in a controlled environment. *HortScience*, 40: 2026-2030.
- Liu, O, Mamcl , KM & Tuovinen, OH 2000, High fat waste-water remediation. 8th International Symposium on Animals, Agriculture and Food processing Waste, 242-248.
- Mackinney, G 1941, Absorption of light by chlorophyll solutions. Journal of Biological Chemistry, 140: 315-322. Caspian Journal of Environmental Sciences, Vol. 19 No. 5 pp. 1017-1026 <u>DOI: 10.221</u>24/CJES.2021.5352 Received: May 18, 2021 Accepted: July 28, 2021 © The Author(s)

 \odot \odot

- Marklund, S & Marklund, G 1974, Involvement of the superoxide anion radical in the autoxidation of pyrogallol and a convenient assay for superoxide dismutase. European journal of biochemistry, 47: 469-474.
- Masclaux-Daubresse, C, Daniel-Vedele, F, Dechorgnat, J, Chardon, F, Gaufichon, L & Suzuki, A 2010, Nitrogen uptake, assimilation and remobilization in plants: challenges for sustainable and productive agriculture. *Annals of Botany*, 105: 1141–1157.
- Misra, N & Gupta, AK 2006, Effect of salinity and different nitrogen sources on the activity of antioxidant enzymes and indole alkaloid content in *Catharanthus roseus* seedlings. *Journal of plant physiology*, 163: 11-18.
- Morgan, MD, Moran, JM & Wiersma, JH 1993, Environmental science: Managing biological resources (Vol. II). Dubuque: Wm C Brown.
- Nordin, A, Högberg, P & Näsholm, T 2001, Soil nitrogen form and plant nitrogen uptake along a boreal forest productivity gradient. *Oecologia*, 129: 125-132.
- Parsons, TR, Maita, Y & Lalli, CM 1984, A manual of chemical and biological methods for seawater analysis. Pergamon, Oxford sized algae and natural seston size fractions. *Marine Ecology Progress Series*, 199: 43-53.
- Patel, DK & Kanungo, VK 2010, Phytoremediation potential of Duckweed (*Lemna minor* L: A tiny aquatic plant) in the removal of pollutants from domestic wastewater with special reference to nutrients. Bioscan, 5: 355-358.
- Peierls, B & Paerl, H 1997, Bioavailability of atmospheric organic nitrogen deposition to coastal phytoplankton. *Limnology and Oceanography*, 42: 1819-1823.
- Reddy, KR, D'Angelo, EM & DeBusk, TA 1989, Oxygen transport through aquatic macrophytes: the role in wastewater treatment. *Journal of Environmental Quality*, 19: 261-267.
- Sarvari, E, Cseh, E, Blczer, T, Szigeti, Z, Zaray, G & Fodor, F 2008, Effects of Cd on the iron re-supply induced formation of chlorophyll protein complexes in cucumber. *Acta Biologica Szegediensis*, 52: 183-186.
- Selvarani, AJ, Padmavathy, P, Srinivasan, A & Jawahar, P 2015, Performance of Duckweed (*Lemna minor*) on different types of wastewater treatment. *International Journal of Fisheries and Aquatic Studies*, 2: 208-212.
- Suhad, AA, Almuktar, AN, Abed, SN & Scholz M 2018, Wetlands for wastewater treatment and subsequent recycling of treated effluent: A review. *Environmental Science and Pollution Research*, 25: 23595-23623.
- Taha, NT, Ahmed, H & Qasim, TI 2011, A test of the efficacy of *Lemna* spp. in reducing zinc and iron concentrations from wastewater when increasing biomass. *Baghdad Journal of Science*, 8: 471-477.
- Thompson, PA, Waite, AM & Mcmahon, K 2003, Dynamics of a cyanobacterial bloom in a hypereutrophic, stratified weir pool. *Marine and freshwater Research*, 54: 27-37.
- Tlidjen, S, Meksem, AL, Bouchlaghem, S, Sbartai, H & Djebar, MR 2012, Oxidative stress in *Elodea canadensis* and *Lemna minor* exposed to Calliofop 36EC. *Global Journal of Biodiversity Science and Management*, 2: 29-37.
- USEPA 1999, Constructed wetlands treatment of municipal wastewaters. PA/625/R/99/010. Cincinnati, Ohio.
- Vega-Mas, I 2017, Elevated CO₂ induces root defensive mechanisms in tomato plants when dealing with ammonium toxicity. *Plant and Cell Physiology*, 58, 2112–2125.
- Verla, AW, Verla, EN, Amaobi, CE & Enyoh, CE 2018, Water pollution scenario at Uramurukwa River flowing through Owerri Metropolis, Imo State, Nigeria. *International Journal of Scientific Research*, 3: 40-46
- Vitousek, PM, Aber, JD, Howarth, RW, Likens, GE, Matson, PA, Schindler, DW, Schlesinger, WH & Tilman, DG 1997, Human alterations of the global nitrogen cycle: sources and consequences. *Ecological Applications*, 7: 737-750.
- Wang, C, Zhang, SH, Wang, PF, Hou, J, Li, W & Zhang, WJ 2008, Metabolic adaptations to ammonia-induced oxidative stress in leaves of the submerged macrophyte Vallisneria natans (Lour.) Hara. Aquatic Toxicology, 87: 88-98.
- Wang, PF, Wang C, Wang, XR, Hou, J & Zhang, SH 2008, The effect of hydrodynamics on nitrogen accumulation and physiological characteristics of *Vallisneria spiraslis* L in eutrophicated water. *African Journal of Biotechnology*, 7: 2424-2433.

- Weber-Scannell, PK & Duffy, LK 2007, Effects of total dissolved solids on aquatic organisms: a review of literature and recommendation for salmonid species, *American Journal of Environmental Science and Engineering*, 3: 1-6.
- Wendeou, SPH, Aina, MP, Crapper, M, Adjovi, E & Mama, D 2013, Influence of salinity on duckweed growth and duckweed based wastewater treatment system. *Journal of Water Resource and Protection*, 5: 993-999.
- Wetzel, RG & Likens, GE 2000, Composition and biomass of phytoplankton. In: RG, Wetzel& GE, Likens (Eds.), Limnological analyses, 3rd Edition, Springer, New York, 147-154.
- Williams, JB, May, E, Ford, MG & Butler, JE 1994, Nitrogen transformations in gravel bed hydroponic beds used as a tertiary treatment stage for sewage effluents. *Water Science and Technology*, 29: 29-36.
- Xiaoyun, FU & Xingyuan, HE 2015, Nitrogen and phosphorus removal from contaminated water by five aquatic plants. International Conference on Mechatronics, Electronic, Industrial and Control Engineering (MEIC 2015), 1274-1277.
- Xie, Y 2015, Heme-hemeoxygenase 1 system is involved in ammonium tolerance by regulating antioxidant defence in *Oryza sativa*. *Plant Cell and Environment* 38: 129-143.
- Zacheo, G, Cappello, MS, Gallo, A, Santino, A & Cappello, AR 2000, Changes associated with post-harvest ageing in almond seeds. *LWT-Food Science and Technology*, 33: 415-423.
- Zengin, FK & Munzuroglu, O 2005, Effects of some heavy metals on content of chlorophyll, proline and some antioxidant chemicals in Bean (*Phaseolus vulgaris* L.) seedlings." Acta Biologica Cracoviensia Series Botanica, 47: 157-164.
- Zhang, DQ, Jinadasa, KB, Gersberg, RM, Liu, YY, Ng, WJ & Tan, SK 2014, Application of constructed wetlands for wastewater treatment in developing countries-A review of recent developments (2000-2013). *Journal* of Environmental Management, 141:116-131.
- Zhang, L, Wang, S, Jiao, L, Zhao, H, Zhang, Y & Li, Y 2013, Physiological response of a submerged plant (*Myriophyllum spicatum*) to different NH₄Cl concentrations in sediments. *Ecological Engineering*, 58: 91-98.
- Zhang, T, Lu, Q, Su, C, Yang, Y, Hu, D & Xu, Q 2017, Mercury induced oxidative stress, DNA damage, and activation of antioxidative system and Hsp70 induction in duckweed (*Lemna minor*). *Ecotoxicology and Environment Safety*, 143: 46-56

Bibliographic information of this paper for citing:

Kareem, NA, Kadhim, NF 2021, Biochemical responses of some aquatic plants as indicators for the treatment of inorganic nitrogen compounds in wastewater (Case study: Domestic water treatment plant in Babil Governorate, Iraq). Caspian Journal of Environmental Sciences, 19: 1017-1026.

Copyright © 2021